alzheimer's \ref{stars} association[®]

Blood-based Detection of Early-stage Alzheimer's Using Multiomics and Machine Learning

Benoît Souchet¹*, Alkéos Michaïl¹*, Baptiste Billoir¹, François Mouton-Ligier^{2,3}, Juan Fortea^{4,5,6#}, Alberto Lleó^{5,6#}, Claire Paquet^{2,3#}, Jérôme Braudeau¹

¹AgenT, Paris, France; ²AP–HP, Cognitive Neurology Center Paris Nord, Hôpital Lariboisière-Fernand-Widal, Paris, France; ⁴Barcelona Down Medical Center, Fundació Catalana de Síndrome de Down, Barcelona, Spain; ⁵Sant Pau Memory Unit, Department of Neurology, Hospital de la Santa Creu i Sant Pau, Universitat Autònoma de Barcelona, Barcelona, Spain; ⁶Center of Biomedical Investigation Network for Neurodegenerative Diseases, Madrid, Spain; *These authors contributed equally to this work; #These authors contributed equally to this work. All correspondence to Jerome.braudeau@agent-biotech.com

BACKGROUND

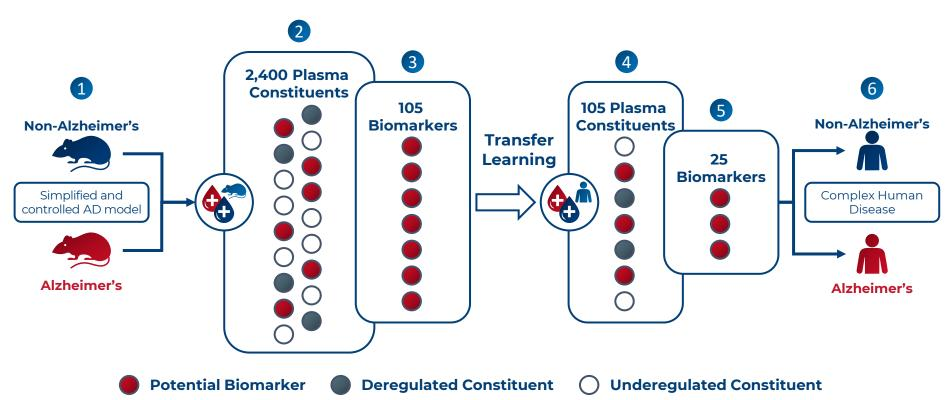
- Currently, the diagnosis of Alzheimer's disease (AD) is largely based on clinical symptoms, including cognitive testing, with a significant number of patients diagnosed when their disease has already advanced.
- ► A non-invasive blood test capable of detecting patients suffering from Alzheimer's disease, at a prodromal or even pre-symptomatic stage, could reduce the number of dementias through effective clinical management.
- ► Alzheimer's disease progresses non-linearly in the brain (Bateman et al. (2012), N Engl J Med) resulting in specific blood deregulations at each stage of progression. Identifying these blood signals requires access to the brain information at the molecular level at the time of the blood draw to be sure of the stage of progression. This is not possible in humans without a biopsy.

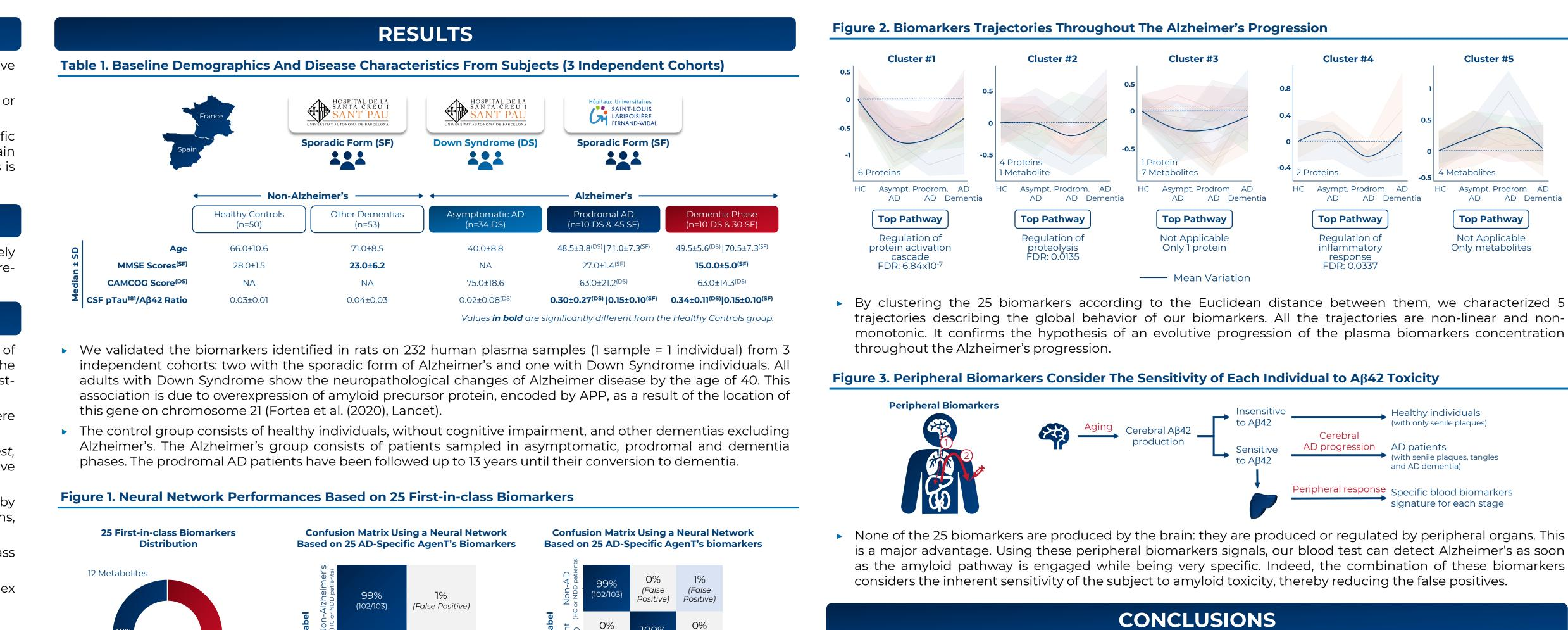
OBJECTIVE


> The objective of this study was to assess the performance of our multiomics blood test in retrospectively collected plasma samples using Machine Learning to combine metabolomic and proteomic biomarkers, preidentified in a brand-new rat model.

METHODS

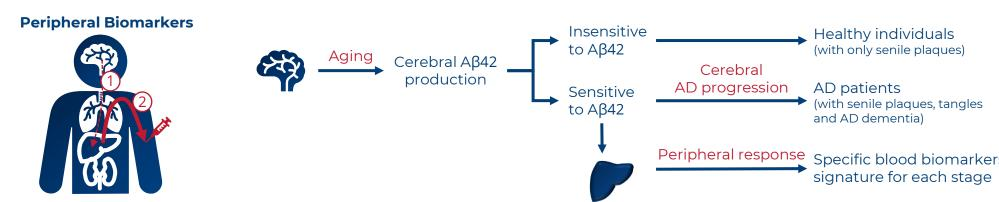
- (1) We developed a non-transgenic animal model capable of successfully reproducing the continuum of Alzheimer's disease progression at the brain level (Audrain et al. (2018), Cereb Cortex). We then sampled the blood of the animals at key stages of the pathology: we confirmed the molecular stage of the disease by postmortem cerebral biochemical analysis.
- (2) The plasma of rats was analyzed by global mass spectrometry: for each sample 2,400 blood constituents were quantified (proteins, metabolites, lipids).
- (3) We identified by Artificial Intelligence (pipeline of state-of-the-art Machine Learning algorithms: random forest support vector machines, artificial neural networks, gradient boosting, etc) the 105 most informative biomarkers in the simplified and controlled rat model.
- (4) Then we analyzed the behavior of these biomarkers in humans. The plasma of 232 individuals was analyzed by global mass spectrometry: for each sample the 105 pre-identified biomarkers were quantified (proteins, metabolites).
- (5) Using AI techniques similar to those previously applied in rats, we were able to identify the 25 first-in-class biomarkers in humans among these 105.
- (6) Using these 25 biomarkers we developed a neural network (multilayer perceptron) to diagnose the complex human disease with a high level of accuracy.







- > The combination of proteins and metabolites increases the performance of the test by considering different biological pathways.
- Using a neural network based on 25 biomarkers, the multiomics blood test demonstrated 100% sensitivity and 99% specificity for Alzheimer's vs Non-Alzheimer's (5-folds cross-validation). 231/232 samples were correctly classified. MMSE score, age, gender or APOE4 genotype were not use by the algorithm.
- ▶ In a second step, the neural network identified Silent AD (Asymptomatic and Prodromal) against AD Dementia by 100% and 97.5% respectively (5-folds cross-validation). 128/129 samples were correctly classified.



- In our retrospective and multi-center study, we developed a diagnostic algorithm with a high sensitivity (100%). and a high specificity (99%) to detect Alzheimer's disease from the asymptomatic phase
- Given the biological heterogeneity of Alzheimer's disease and its evolution over time, a multiomics approach coupling proteins and metabolites is necessary for effective early detection of the disease.
- Using peripheral biomarkers increases the sensitivity and specificity of early detection.

Funding and Author Disclosures

Study funded by AgenT S.A.S. We thank France Alzheimer, BPI France and WILCO for their financial support We thank Dr Bernard Majoie for his scientific advice. The global mass spectrometry assays have been performed by Metabolon, Inc. (USA) and Biognosys AG (Switzerland). This poster may not be reproduced without permission from AAIC® and the author of this poster. Corresponding author: jerome.braudeau@agent-biotech.com

©AgenT S.A.S. 2020. AgenT is a registered trademark of AgenT S.A.S. All rights reserved.

